Hokkaido Summer Institute Joint Summer Camp 2024

Japanese Culture session 2 Japanese Paper "Washi" Workshop

2024/07/29 15:00-17:00

Lecturer Introduction







Ms. Sanae Tono from Kamibiyori in Ebetsu city.

TA Introduction



Taito
B4
Agriculture/Ecology



Bian M1 Agriculture/Ecology



Maia B4 Law/European Politics



Kosuke B3 Law



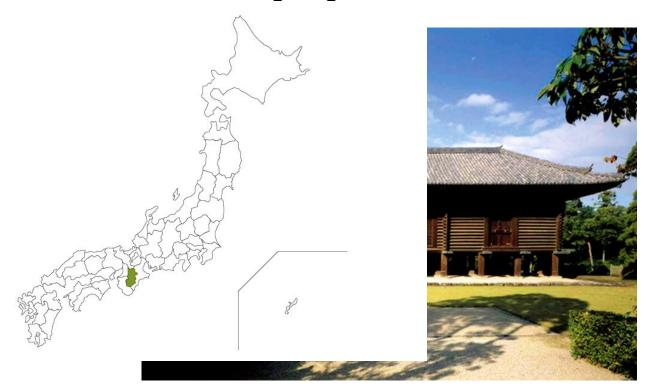
https://story.nakagawa-masashichi.jp/



https://story.nakagawa-masashichi.jp/

Shosoin

- The most famo house in Japar
- Located in Toda
 Nara prefecture







Intangible Cultural Heritage

https://ich.unesco.org/en/

"Washi, craftsmanship of traditional Japanese hand-made paper"

✓ Inscribed in 2014

How "Washi" is made.

和紙のできるまで

和紙作りの工程をパネルや道具などでご紹介します

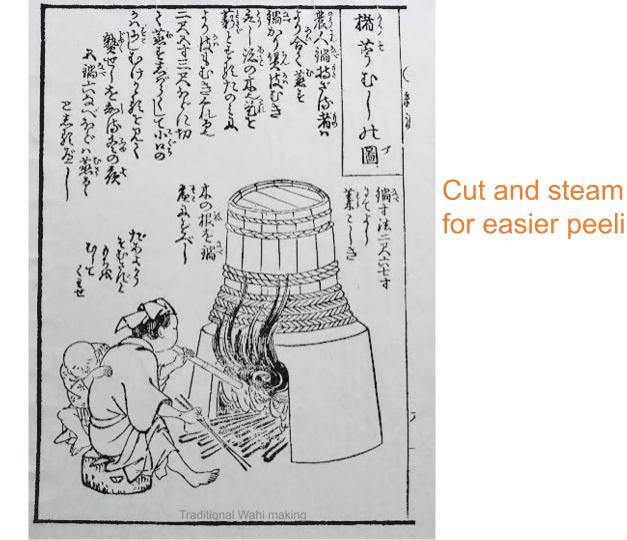
挿絵:國東治兵衛(《Icatellan)『紙漉重宝記』(1798年)

黒崎 彰 2000年発行『紙の造形』(六耀社発行)より引用



Material: Kozo tree (mulberry)

Harvested in winter.



for easier peeling.



Peel the outer skin.



Boil and extract cellulose.






Beat to loosen the fibre



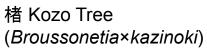
Collect fibres to form paper shape.



Put on a board and dry

Washi in Hokkaido









https://story.nakagawa-masashichi.jp/

Japanese paper

Washi in Hokkaido



Do not grow in Hokkaido

https://story.nakagawa-masashichi.jp/

楮 Kozo Tree (Broussonetia×kazinoki)

Japanese paper

Washi in Hokkaido







Kamibiyori seeks a way to make paper from plants in Hokkaido!!

Basics to making Washi paper in Hokkaido



